

Lichen-Spruce Woodland Early Indicators of Ecological Resilience Following Silvicultural Disturbances in Québec's Closed-Crown Forest Zone

Esteban Gonzalez¹, François Hébert^{2*}, Jean-François Boucher¹, Pascal Sirois¹, Daniel Lord¹

¹Département des Sciences Fondamentales, Université du Québec à Chicoutimi, Saguenay, Canada; ²Direction de la Recherche Forestière, Ministère des Ressources Naturelles, Québec, Canada.

Email: esteban.gonzalez@uqac.ca, Jean-Francois_Boucher@uqac.ca, Pascal_Sirois@uqac.ca, Daniel_Lord@uqac.ca,

*francois.hebert@mrn.gouv.qc.ca

Received January 6th, 2013; revised February 18th, 2013; accepted February 24th, 2013

ABSTRACT

Lichen woodlands (LW) located in the closed-crown boreal forest are not a successional stage moving towards a closed black spruce feathermoss stand (FM), but an alternative stable state, due to their previous forest history, and the occurrence of LWs located nearby closed-crown FM stands. Therefore, afforestation in those LWs through site preparation and plantation could shift back LW into FM stands. We implemented an experimental design with different combinations of silvicultural treatments in both site types (LW, FM). We monitored the evolution of plant diversity and the physiology of three bio-indicators (*Picea mariana*, *Kalmia angustifolia*, *Rhododendron groenlandicum*) in different microsites created by the silvicultural treatments. The return to the initial composition was noticed only two years after treatments, especially in the LW stands, thus indicating a higher level of early ecosystem resilience in LWs compared to FM stands. Mean species cover, especially in the FM stands, decreased the most in the skid trails created by logging, probably due to a lack of acclimation of bryophytes to open stand conditions. Conversely, ericaceous shrubs and lichens found in the LWs were already acclimated to open stand conditions, which give to LWs a restructuring advantage compared to FM plant communities after silvicultural treatments. Overall, FM and LW short-term resilience was similar, indicating equally efficient ecosystem reorganization in both stands. The comparable early resilience in managed LW and FM stands, in terms of plant biodiversity, contradicts the presumed fragility of LW stands, especially in this case where LWs are assumed to be an alternative stable state created by compound disturbances. Silvicultural treatments maintained the functional group diversity in LWs, a key element for ecosystem resilience. Therefore, this study support the idea that plantation following site preparation in LWs could be a valuable management strategy to reach several objectives, such as increasing forest carbon sinks.

Keywords: Afforestation; Black Spruce; *Kalmia angustifolia*; *Rhododendron groenlandicum*; Logging; *Picea mariana*; Vegetation Recovery; Scarification; Silviculture

1. Introduction

Historically, the resilience of ecosystems mainly drew the attention of theoretical ecologists [1]. However, as stressors like forest management and climate change have become increasingly recognized as potential threats to biodiversity, the interest of forest ecologists and managers in ecosystem resilience is now growing substantially [2]. The traditional concept of resilience refers to the stability of an ecosystem near its equilibrium steady-state and its capacity to return to this steady-state following disturbance. This view of resilience is termed engineering resilience [3] and is only theoretically rele-

vant in disturbance-driven ecosystems where the “equilibrium state” is rarely reached [4-6]. A more contemporary definition of resilience, ecological resilience, refers to the amount of disturbance that an ecosystem can endure before it modifies its organizing processes and restructures to an alternative state [1,6-7].

An alternative stable state is an ecosystem that can persist (*i.e.*, pass through one or several turnovers) under the same environmental and climatic conditions as another different ecosystem type, and is generally characterized by system state variables like species diversity, abundance, and composition. The shift to an alternative stable state occurs if a threshold limit of the biotic mechanisms ensuring ecosystem resilience is exceeded

*Corresponding author.

by the severity and/or frequency of disturbances [5,6]. Fire is involved in many cases of alternative stable states in various vegetation systems around the world [5]. In the boreal forest, studies showed evidence of the phenomenon where fire is the main disturbing event [4,6].

Black spruce (*Picea mariana* [Mill.] B.S.P.) feather-moss (FM) stands are common in the closed-crown forest zone of the North American boreal forest, which extends from Alaska to Newfoundland [4,8]. Successful black spruce regeneration after wildfire, the main stand-replacement driver of those stands, depends on seed bank quality (seed number and viability) and fire severity [9,10]. However, regeneration may be unsuccessful in the following circumstances: a spruce budworm (*Choristoneura fumiferana* [Clem.]) outbreak shortly followed by a wildfire, or two back to back fire events, therefore compromising post fire seed production-related regeneration, and favouring competing vegetation encroachment by ericaceous shrubs and lichens [11-13]. This leads to the formation of an open lichen-spruce woodlands (LWs) scattered within the closed-crown forest zone [4]. Between 1950 and 2002, a 9% increase in LWs has been documented in Eastern Canada [10].

It has been concluded that LWs, within the closed-crown boreal forest, are not a successional stage moving towards a closed FM forest, but rather an alternative stable state, because of their previous moss forest history, and the occurrence of adjacent LWs and closed-crown FM stands [4,6]. A natural shift from LW to a closed-crown FM forest is theoretically possible with a sufficient and healthy seed bank, and a wildfire intense enough to remove the lichen mat [14]. However, historical records have so far failed to demonstrate this possibility [6].

Silviculture could promote LWs shift to closed-crown FM stands, in particular where past presence of the latter is demonstrated or where biophysical conditions to this forest conversion are assembled [15]. This human-induced conversion of open to closed-crown stands can help realize at least two goals: restore the historical tree density in the boreal forest zone [4,6,10,16], and contribute to climate change mitigation through the afforestation of non-forest areas [17-19]. Afforestation efforts in the boreal zone, where manageable open woodlands such as LWs are theoretically abundant in both North America and Russia [19,20], could represent an eventual significant mitigation measures, especially because land use change in boreal territories generates very few conflicts with other human activities, thanks to the uninhabited—and unsuitable for cultivation—nature of the boreal forest [17,19]. However, very few field validations of the support capacity of LWs (and boreal open woodlands in general) to afforestation presently exist, so that this theo-

retical mitigation potential can get closer to a field-supported feasibility.

Actually, information is scarce about the effects of logging or site preparation practices on LWs productivity and resilience. Hébert *et al.* [21] showed that scarification improved water relations and growth of black spruce and jack pine (*Pinus banksiana* Lamb.) planted seedlings, during the establishment phase, close to levels encountered in seedlings planted on FM stands with a higher intensity of site disturbance (logging + scarification). However, the effect of different intensities of silvicultural disturbances on stand ecological resilience still needs to be addressed to assess the capacity of LWs to support afforestation. Biodiversity can enhance ecosystem resilience, and ecosystem shifts are common where human actions are eroding biological diversity [22]. In many habitats, understory vegetation comprises the vast majority of plant biodiversity and contributes to a wide variety of ecosystem functions [23]. Silviculture affects biodiversity through changes of species composition and abundance, which in turn modifies plant biodiversity [24]. Silviculture also influences species physiology, which can be used as a plant productivity indicator [21,25,26]. Therefore, one could use both plant biodiversity, through measurement of vegetation recovery, and productivity of key species, through measurement of plant traits, to compare the ecological resilience of contrasting ecosystems after disturbance, such as LWs and FM stands after silvicultural treatments [21].

The objectives of this study were therefore (1) to test and compare the effect of various levels of silvicultural treatments on plant biodiversity and physiology of key species in afforested LWs and reforested closed crown FM stands, two co-existing but contrasting stand types and, (2) to assess and compare the effect of silvicultural treatment intensity on plant biodiversity and physiology of key species in afforested LWs and reforested closed-crown FM stands. A field-based experimental design was implemented with different combinations of silvicultural treatments (logging and scarification) in each site type. We then monitored the evolution of plant diversity and the physiology of three bioindicators (*Picea mariana*, *Kalmia angustifolia*, *Rhododendron groenlandicum*) in different microsites created by the silvicultural treatments, during the establishment phase.

2. Material and Methods

2.1. Site Description

A total of six experimental sites were established in the northeastern North American boreal forest. Four sites were located at the border between the balsam fir/white birch (South) and black spruce/feathermoss (North) bio-

climatic domains (49°42'579"N, 71°20'512"W), and two in the spruce/feathermoss domain (50°17'822"N, 72°02'664"W) [27]. Mean annual temperature for this region between 1971-2000 was 0°C (± 1.3) with a mean annual precipitation of 961.3 mm (33% as snow) [28]. Soils were humo-ferric podzols (Humods Spodosols) located on a coarse till glacial deposit (>1 m), with a mor humus (depth between 5 and 33 cm), and sandy loam texture (<1 m), except for one site that was established on a fluvioglacial outwash.

Each site included a lichen-spruce open woodland stand (LW) adjacent to a closed crown black spruce-feathermoss stand (FM), both with similar slope, aspect, soil drainage, tree dominant height, and age since fire (between 70 - 90 years). The LW had a crown cover of less than 25% and FM crown cover was between 60% and 80%. For each stand type, the overstory was dominated by black spruce (BS), associated with jack pine, white birch (*Betula papyrifera* Marsh.), and trembling aspen (*Populus tremuloides* Michx.). The understory included ericaceous shrubs like *Kalmia angustifolia* L. (KA), *Rhododendron groenlandicum* (Oeder) Kron & Judd (RG), *Vaccinium angustifolium* Ait., *Vaccinium myrtilloides* Michx., and *Gaultheria hispidula* L. Mühl. [21].

2.2. Experimental Design

The experimental design was a six-block factorial, each of the six sites corresponding to one experimental block (statistical replication). Each experimental block included a 2 ha LW stand adjacent to a 2 ha FM stand. The stands were logged and scarified in summer 2005. Careful logging around advance growth (CLAAG) was used as the harvesting method [26]. In every block, a supplementary 1 ha strip of each stand type was kept free of any silvicultural treatment to serve as a control. Every harvested stand (main plot) was then divided randomly in two sub-plots of 1.2 and 0.8 ha. The 0.8 ha sub-plot was scarified with a hydraulic TTS disk scarifier.

Five microsite types were classified on the basis of site disturbance intensity induced by silvicultural treatments. The microsite categories were (from the lowest to highest level of disturbance): non perturbed (NP), logging strips in the non-scarified plots (S0_{LS}), skid trails in the non-scarified plots (S0_{ST}), non-disturbed strips in the scarified plots (S1_{NS}), and scarification furrows (S1_{SF}). Three 4 m² sampling plots were randomly assigned to each microsite type, for a total of 30 sampling plots per experimental block. One set of measurements was made before silvicultural treatments for every stand type (LW, FM) \times treatment (NP, S0, S1) combination, using three representative 4 m² sampling plots per pre-identified combi-

nation area.

For vegetation cover and biodiversity indexes, stand type (LW or FM) was considered as the main plot, microsites in the silvicultural treatments as the sub-plot, and sampling time as the sub sub-plot. Due to a limited daily time frame available for physiological measurements, the main plot was the sampling time with stand type as the sub-plot and silvicultural treatments as the sub sub-plot.

2.3. Vegetation Cover and Diversity Measurements

An exhaustive vegetation inventory was performed in each 4 m² sampling plot for the shrub (height < 1 m), herbaceous, and moss layers. After adequate species identification, % cover of each taxon was evaluated visually. Vegetation cover was monitored during four measurement periods: just before silvicultural treatments in 2005 (day 0), after silvicultural treatments in 2005 (day 110), 2006 (day 501), and 2007 (day 801)—the term “day” used hereinafter corresponds to the average day of each measurement period. The vegetation surveys were performed by the same observer within each individual experimental block. Taxa count and abundance served for biodiversity index calculations. Selected indexes were: total vegetation cover (N in %), species richness (S), Pielou's index of non-randomness (J'), and the Shannon-Wiener diversity index (H') [29].

2.4. Physiological Measurements

Black spruce (BS), *Kalmia* (KA), and *Rhododendron* (RG) were chosen as bio-indicators of plant resilience in response to disturbance from silvicultural practices. Net photosynthesis (A) was measured on current year needles of an excised shoot of one black spruce layer (<1 m in height), and on current foliage of one excised *Kalmia* stem selected randomly in each experimental unit (S0, S1 and NP). A was measured on day 0, 110, 501, and 801. Excised shoots were placed in a sealed bag containing a wet sponge, and maintained in ambient light before measurements within 15 min following excision. Data were collected on sunny or partly cloudy days. Measurements were carried out with a LI-6400 portable photosynthesis system (LI-COR, Inc. Lincoln, NE, USA) equipped with a 0.25 L conifer chamber cuvette. A halogen lamp was placed at 30 cm above the cuvette to provide saturating light conditions when necessary (>1200 $\mu\text{mol photons m}^{-2}\cdot\text{s}^{-1}$). Ambient CO₂ was fixed at 400 ppm and the block temperature was set at 25°C. Net photosynthesis was measured between 11:00 and 15:00 eastern saving time. Sampling on day 0 differed slightly from post disturbance measurements, with two black spruce and two *Kalmia* samples measured for each stand

type (LW and FM) in every block for a total of eight samples per block (48 total). For every post disturbance sampling period, two samples per experimental unit (S0, S1 and NP), per species (black spruce and *Kalmia*), and per stand type (LW and FM) were collected for a total of 24 samples per block (144 total). Random sampling was done one species at a time and within a short interval for all experimental units of every block, to minimize the impact of time on treatments and/or stand types within a block.

A sub-sample of ten black spruce needles, selected for A, was stored in a freezer until foliar area determination, following the methodology described in Hébert *et al.* [21]. For *Kalmia*, two leaves, which served for A determination, were scanned on a flatbed scanner, and leaf area was determined by software analysis (ImageJ, National Institute of Mental Health, Bethesda, MD, USA). Needles and leaves were then dried at 65°C for 48 hours to calculate leaf mass per unit of area (LMA). We obtained one LMA measurement per sampling date and per experimental unit (S0-S1-NP); LMA was used to estimate foliar area of black spruce and *Kalmia* enclosed in the cuvette.

After each A measurement, two sub-samples of black spruce, *Kalmia*, and *Rhododendron* foliage were collected in each experimental unit and pooled to measure foliar nutrient concentrations (N, P, K, Ca, Mg). Each sample was dried at 65°C for 48 hours and ground to a 40-mesh size prior to analyses. Total Kjeldahl N (TKN) was analyzed colorimetrically by spectrophotometry (Quickchem 8000, Lachat Instruments, Loveland, CO, USA), preceded by a H₂SO₄-Se-K₂SO₄ digestion [30]. P, K, Ca, Mg were extracted with a Mehlich III solution and measured by inductively coupled plasma analysis ICAP-61E (Inductively Coupled Argon Plasma-Optical Emission Spectrometry, Thermo Fisher Scientific, Waltham, MA, USA).

2.5. Statistical Analyses

Mean vegetation cover of bio-indicators (BS, KA, RG), and biodiversity indexes (N, S, J', and H') were submitted to a repeated analysis of variance (ANOVAR) [31]. Three covariance matrixes (unstructured (UN), Compound Symmetry (CS), and Huynh-Feldt (HF)) were tested and the best choice was based on Akaike (AIC) and Schwarz (BIC) estimation parameters [32]. *A priori* contrasts were used when interactions were considered significant. The contrasts were aimed to see if stand types differed over time and between microsites. ANOVAR was performed with the MIXED procedure in the SAS software (SAS Institute Inc., Cary, NC, USA).

An ANOVA was used for physiological variables and

was executed with the REML procedure in the JMP 7.0 software (SAS Institute Inc., Cary, NC, USA). Normality and homoscedasticity of variance were verified for all data by examining visual distribution of the data and by analysis of residues [33]. The natural logarithmic ($\ln(x + 1)$) was applied when necessary, and untransformed data were presented. A significance level of 0.05 was used for statistical analyses.

Multivariate analyses were used to find vegetation differences between stand types and their variation in time. A Bray-Curtis similarity matrix was produced through a fourth-root data transformation [34]. This transformation down-weighted the importance of very abundant species and took rare species into account [29]. Species assemblages by non-metric multidimensional scaling (nMDS) were formed from the dissimilarity matrix. Dissimilarity is a function of distance between groups; the most different groups having a higher distance between each other. MDS representation precision was quantified by Kruskal stress values [31]; a low value indicating a more precise bi-dimensional representation, and a value higher than 0.3 representing a random representation [29]. All MDS matrices were produced with the PRIMER software 5.2.2 (PRIMER-E Ltd., Lutton, UK). No significance threshold was set for the dissimilarity matrices.

3. Results

3.1. Mean Vegetation Cover: Bio-Indicators

For black spruce (BS), we found a significant interaction between site type and time (**Table 1**). BS cover was significantly higher in the FM compared to LW before silvicultural treatment and decreased afterwards to a level similar to LW (**Figure 1(a)**). For *Rhododendron* (RG) mean cover, the interaction between site type and microsite was significant (**Table 1**). RG cover in S0_{LS} was higher in the open lichen woodlands (LW) (**Figure 1(c)**). For *Kalmia* (KA) and RG, cover in the S0_{LS} was around 0.3% on day 110 and rose to 1% on day 501. After that, KA cover was similar in all microsites and RG cover was still the highest for S0_{LS} (**Figures 1(b)** and **(d)**).

3.2. Species Assembly

Non-metric multidimensional scaling (nMDS) exhibited two distinct data groups. The first group was composed of LW data points and was located in the upper part of the frame, and the second was located in the lower part of the frame, and mainly consisted of FM data points (**Figure 2(a)**). Stand type response varied over time: a high variation was observed in the LWs between day 0 and 110. This variation decreased between day 501 and 801, data points converging back to day 0 values (**Figure**

Table 1. Summary of ANOVA results for species mean cover (%) of regenerating black spruce layers and ericaceous shrubs submitted to various silvicultural treatments in lichen-spruce woodlands and black spruce-feathermoss stands. BS = Black spruce, KA = *Kalmia angustifolia*, RG = *Rhododendron groenlandicum*, LW = lichen-spruce woodland, FM = black spruce-feathermoss stand, NP = non perturbed, S0_{LS} = logging strips in the non-scarified plots, S0_{ST} = skid trails in the non-scarified plots, S1_{NS} = non-disturbed strips in the scarified plots, S1_{SF} = scarification furrows.

Source of variation	Mean cover						
	BS*			KA*		RG*	
	ndf	F	P	F	P	F	P
Block	5	0.76	0.614	1.14	0.445	0.88	0.554
Stand type (ST)	1	3.26	0.131	6.57	0.051	1.85	0.232
Microsite (M)	4	0.56	0.694	9.68	<0.001	8.03	<0.001
ST × M	4	2.51	0.057	0.30	0.879	6.54	<0.001
Contrasts							
(LW vs. FM) NP						3.64	0.057
(LW vs. FM) S0 _{LS}						7.96	0.005
(LW vs. FM) S0 _{ST}						1.68	0.196
(LW vs. FM) S1 _{NS}						2.94	0.087
(LW vs. FM) S1 _{SF}						2.02	0.156
Time (T)	3	4.86	0.002	1.22	0.300	33.42	<0.001
ST × T	3	12.35	<0.001	2.37	0.070	0.20	0.895
Contrasts							
(LW vs. FM) Day 0	1	39.45	<0.001				
(LW vs. FM) Day 110	1	0.26	0.607				
(LW vs. FM) Day 501	1	0.04	0.842				
(LW vs. FM) Day 801	1	1.37	0.243				
M × T	12	0.84	0.601	2.36	0.006	2.34	0.006
ST × M × T	12	1.43	0.148	0.90	0.549	1.39	0.165

Note: Bold indicates significance ($P < 0.05$). ndf = numerator degrees of freedom. *Ln-transformed data.

2(b)). This trend was less apparent for FM stands, where distances between day 110, 501, and 801 were more homogeneous (**Figure 2(c)**).

3.3. Biodiversity Indexes

The ANOVA revealed a significant triple interaction between site type, microsite, and time for total mean cover (N) (**Table 2**). Contrasts showed a difference in N between LWs and FMs on day 801 for S0_{LS}, S0_{ST}, and S1_{SF} (**Table 2, Figure 3(a)**). For species richness (S) and Pielou's evenness (J'), we found a significant interaction between site type and time (**Table 2**). Species richness (S) was higher in FM stands and the initial gap between stand types decreased after silvicultural treatments (**Figure 3(b)**). Otherwise, S increase in LWs between day 0 and 110 was around 132%, but an inverse trend was

noted between day 501 and 801 (**Figure 3(b)**). The S0_{ST} microsite had the lowest species richness, regardless of stand type and for all three sampling dates after silvicultural treatments (**Figure 3(c)**). For J', stand type × microsite interaction showed an advantage in favour of FM stands in S0_{ST} and S1_{SF} (**Table 2, Figure 3(d)**). Throughout the study, J' variation showed similar trends between stand types (**Figure 3(e)**).

3.4. Physiological Variables

For BS, foliar N and P foliar concentrations were significantly higher in the S0 and S1 treatments and the differences were constant throughout days 110, 501, and 801 (**Table 3, Figure 4(a), (b)**). Foliar P and Mg concentrations were significantly higher in FM stands compared to LWs (P : LW = $1.15 \text{ g} \cdot \text{kg}^{-1} \pm 0.40$, FM =

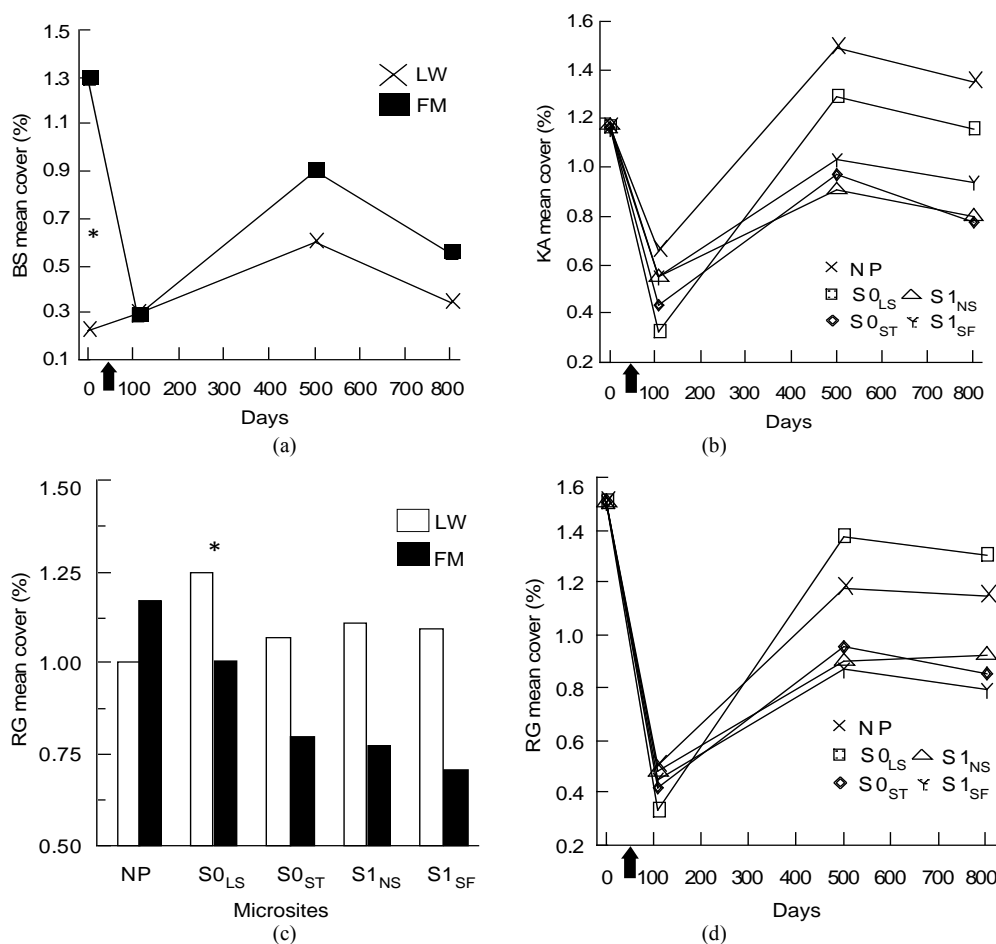


Figure 1. Site type \times time, site type \times microsite, and microsite \times time effects on black spruce (BS), *Kalmia angustifolia* (KA) and *Rhododendron groenlandicum* (RG) mean cover. Analysis performed on ln-transformed data; de-transformed data are presented. See Table 1 for abbreviations. Arrow on the X-axis represents the execution of the silvicultural treatments.

1.29 g·kg⁻¹ \pm 0.46; Mg:LW = 0.85 g·kg⁻¹ \pm 0.11, FM = 0.93 g·kg⁻¹ \pm 0.19). However, silvicultural treatment application decreased the difference between stand types for K (Table 3, Figure 4(c)).

Kalmia foliar N concentrations were \approx 10% higher in FM stands, regardless of the silvicultural treatment (Table 4, Figure 5(a)). Foliar P concentrations increased over the years, with slightly higher concentrations in the scarified plots after 801 days (Figure 5(b)); the same trend was also found for KA foliar K in the FM stands (Figure 5(c)). On the other hand, we noticed a slight decrease in foliar Ca concentrations over time (Figure 5(d)). Finally, Mg foliar concentrations increased over time, but only in NP (Figure 5(e)). Similar results were found for RG (Table 5, results not shown).

For BS in LWs, photosynthetic rates had increased by day 501, but no difference was found at the end of the experiment (Table 6, Figure 6(a)). In the FM stands, the increase on day 501 in the S1 treatment was still noticed for BS (Table 6, Figure 6(a)). For KA, photosynthetic

rates in all treatments had increased significantly by day 501, and decreased slightly at the end of the experiment in the LWs (Figure 6(b)). The same trend was measured in FM stands, but KA photosynthetic rates in the S0 microsite increased from day 501 (Figure 6(b)). Leaf mass per unit area for KA differed only in the S1 treatment, with a higher value in the LWs (Figure 6(c)). Lastly, we found a significant positive relation between photosynthesis and LMA for KA ($R^2_{adj.} = 0.46$, $P < 0.001$).

4. Discussion

4.1. Plant Community Response to Silvicultural Treatments

The decline in black spruce cover in the black spruce-feathermoss (FM) stands coupled with a slight increase in black spruce cover in the lichen-spruce woodlands (LW) indicates that silvicultural treatments induced a more adverse short-term effect in the FM stands. On the other hand, the degree of cover change for *Kalmia*, with

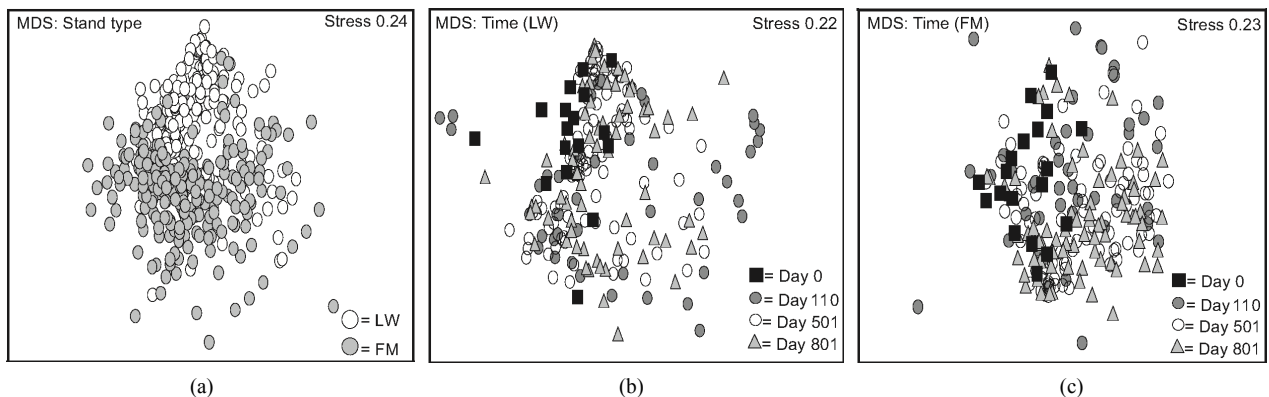


Figure 2. Non-metric multidimensional scaling (MDS) for species mean cover surveyed between 2005 and 2007, based on stand types (a), time in lichen-spruce woodlands (b), and time in the black spruce feathermoss stands (c). $n = 300$ (a), $n = 180$, 90, 180, 150 for day 0, 110, 501, 801 (b, c). See table 1 for abbreviations.

Table 2. Summary of ANOVA results for total mean cover (N), species richness (S), Pielou's index (J'), and Shannon-Wiener index (H'). Refer to Table 1 for abbreviations.

Source of variation		N		S		J'		H'	
	ndf	F	P	F	P	F	P	F	P
Block	5	0.85	0.568	2.42	0.177	2.95	0.130	1.62	0.305
Stand type (ST)	1	4.72	0.082	1.90	0.227	1.10	0.342	1.66	0.254
Microsite (M)	4	72.34	<0.001	5.13	0.002	5.32	0.002	1.30	0.286
ST \times M	4	7.16	<0.001	1.68	0.175	3.73	0.011	1.53	0.213
Contrasts									
(LW vs. FM) NP	1	2.16	0.142			1.69	0.195		
(LW vs. FM) S0 _{LS}	1	9.76	0.002			1.28	0.259		
(LW vs. FM) S0 _{ST}	1	5.71	0.017			3.91	0.049		
(LW vs. FM) S1 _{NS}	1	5.07	0.025			1.04	0.308		
(LW vs. FM) S1 _{SF}	1	5.39	0.021			6.26	0.013		
Time (T)	3	85.98	<0.001	16.42	<0.001	3.10	0.027	0.59	0.620
ST \times T	3	4.55	0.004	7.85	<0.001	3.03	0.029	0.48	0.694
Contrasts									
(LW vs. FM) Day 0	1	0.20	0.623	17.58	<0.001	1.95	0.164		
(LW vs. FM) Day 110	1	4.93	0.027	0.59	0.442	2.12	0.146		
(LW vs. FM) Day 501	1	5.79	0.017	0.72	0.395	1.05	0.306		
(LW vs. FM) Day 801	1	7.24	0.007	1.94	0.164	2.34	0.129		
M \times T	12	17.25	<0.001	1.86	0.037	1.14	0.324	0.92	0.531
ST \times M \times T	12	2.13	0.014	1.22	0.265	1.25	0.248	1.26	0.242
Contrasts									
(LW vs. FM) NP Day 0	1	0.09	0.769						
(LW vs. FM) NP Day 110	1	3.48	0.063						
(LW vs. FM) S0 _{LS} Day 110	1	9.39	0.002						
(LW vs. FM) S0 _{ST} Day 110	1	3.02	0.083						
(LW vs. FM) S1 _{NS} Day 110	1	5.52	0.019						
(LW vs. FM) S1 _{SF} Day 110	1	3.37	0.067						
(LW vs. FM) NP Day 501	1	1.27	0.260						
(LW vs. FM) S0 _{LS} Day 501	1	3.66	0.056						
(LW vs. FM) S0 _{ST} Day 501	1	6.84	0.009						
(LW vs. FM) S1 _{NS} Day 501	1	5.29	0.022						
(LW vs. FM) S1 _{SF} Day 501	1	7.59	0.006						
(LW vs. FM) NP Day 801	1	2.27	0.133						
(LW vs. FM) S0 _{LS} Day 801	1	15.09	<0.001						
(LW vs. FM) S0 _{ST} Day 801	1	6.51	0.011						
(LW vs. FM) S1 _{NS} Day 801	1	3.29	0.070						
(LW vs. FM) S1 _{SF} Day 801	1	3.64	0.006						

Note: Bold indicates significance ($P < 0.05$). ndf = numerator degrees of freedom.

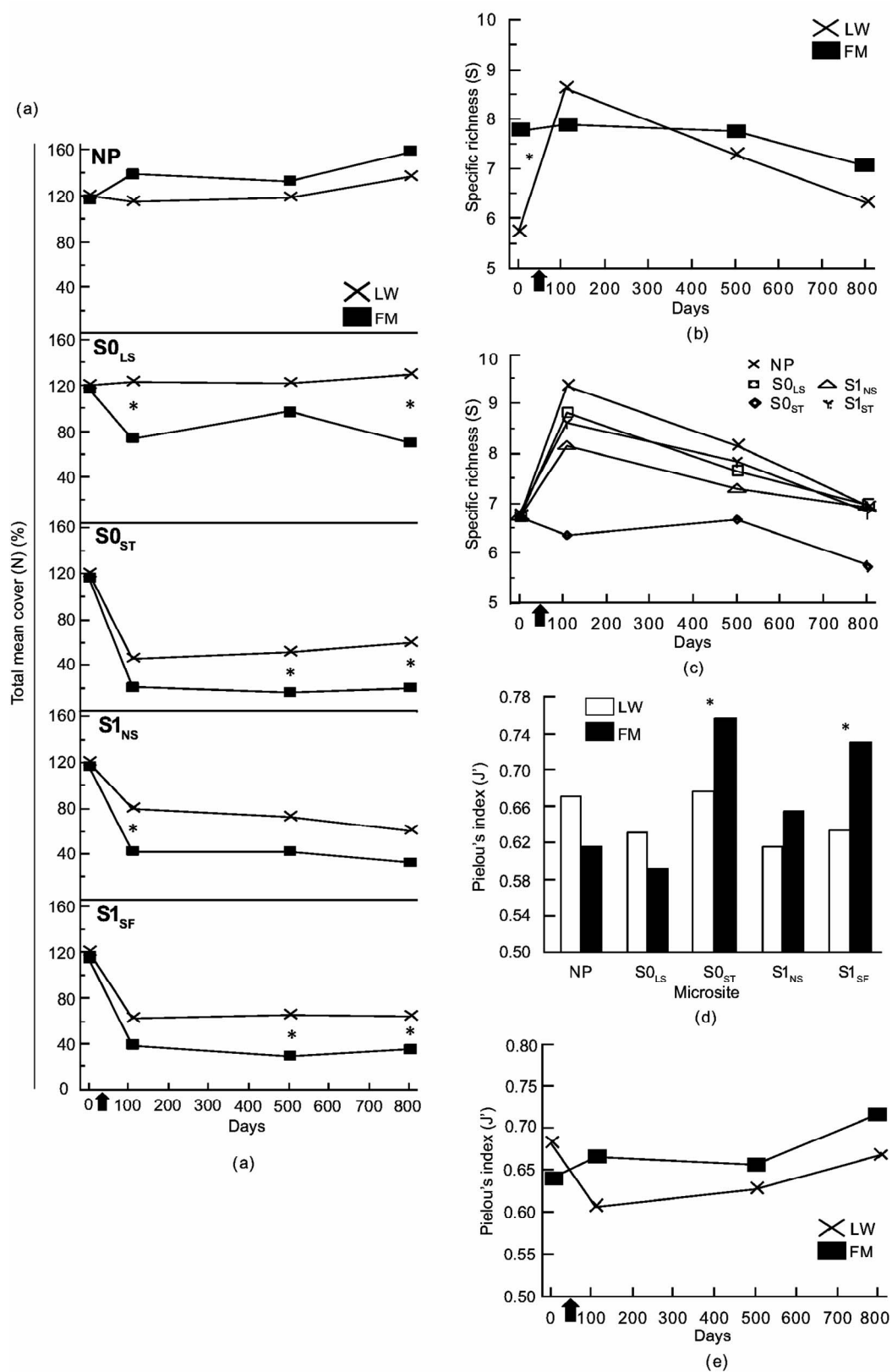


Figure 3. Site type \times microsite, site type \times time, microsite \times time, and site type \times microsite \times time effects on total mean cover (a), Specific richness (b, c), Pielou's index (d, e). See Table 1 for abbreviations.

Table 3. Summary of ANOVA results for black spruce foliar nutrient concentrations. LW = lichen spruce woodlands, FM = black spruce-feathermoss stand, NP = non perturbed, S0 = harvested, S1 = harvested + scarified.

Foliar nutrients: Black spruce											
Source of variation	ndf	N*		P*		K*		Ca*		Mg*	
		F	P	F	P	F	P	F	P	F	P
Block	5	0.23	0.939	1.72	0.237	0.22	0.942	0.60	0.703	1.30	0.353
Time (T)	3	6.98	0.013	23.43	<0.001	7.23	0.012	5.14	0.029	1.30	0.340
Stand type (ST)	1	34.19	<0.001	14.95	0.002	5.33	0.038	0.01	0.901	5.59	0.034
T × ST	3	3.19	0.059	1.18	0.357	0.58	0.639	1.35	0.300	1.36	0.299
Treatment (Tr)	2	5.71	0.006	12.84	<0.001	1.27	0.460	0.79	0.460	2.68	0.078
Tr × T	6	3.38	0.007	5.72	<0.001	0.77	0.597	0.39	0.882	1.04	0.410
Tr × ST	2	0.44	0.643	0.84	0.437	6.75	0.003	0.33	0.723	0.54	0.585
Contrasts											
NP (LW vs. FM)	1					15.60	0.001				
S0 (LW vs. FM)	1					0.87	0.361				
S1 (LW vs. FM)	1					0.82	0.374				
ST × Tr × T	6	0.85	0.540	1.39	0.236	1.93	0.094	0.20	0.204	0.88	0.515

Note: Bold indicates significance ($P < 0.05$). ndf = numerator degrees of freedom. *Ln-transformed data.

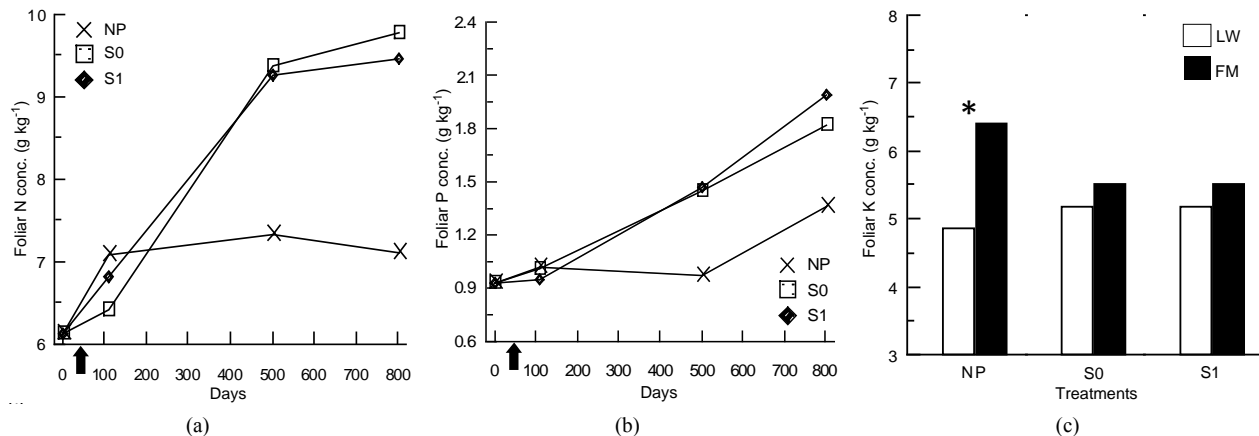


Figure 4. Treatment × time and site type × treatment effects on black spruce foliar nutrient concentrations. Analysis performed on ln-transformed data; de-transformed data are presented. See Table 3 for abbreviations.

Table 4. Summary of ANOVA results for *Kalmia angustifolia* foliar nutrient concentrations. Refer to Table 3 for abbreviations.

Foliar nutrients: <i>Kalmia angustifolia</i>											
Source of variation	ndf	N*		P*		K*		Ca*		Mg*	
		F	P	F	P	F	P	F	P	F	P
Block	5	2.25	0.147	1.95	0.191	3.34	0.064	3.56	0.055	1.09	0.432
Time (T)	3	22.24	<0.001	52.82	<0.001	16.69	<0.001	9.55	0.005	0.47	0.713
Stand type (ST)	1	6.76	0.022	0.56	0.469	5.18	0.041	0.05	0.828	0.44	0.520
T × ST	3	1.50	0.261	1.34	0.305	1.65	0.226	2.10	0.150	1.13	0.371
Treatment (Tr)	2	2.40	0.100	2.24	0.117	3.26	0.046	0.72	0.491	8.88	<0.001
Tr × T	6	0.74	0.618	2.41	0.040	0.08	0.572	4.34	0.001	2.55	0.031
Tr × ST	2	0.03	0.969	1.97	0.150	2.18	0.124	3.12	0.053	4.52	0.016
Contrasts											
NP (LW vs. FM)	1							1.43	0.239	6.24	0.017
S0 (LW vs. FM)	1							0.64	0.427	0.78	0.383
S1 (LW vs. FM)	1							2.28	0.139	0.03	0.866
ST × Tr × T	6	0.22	0.970	2.12	0.067	2.97	0.014	1.17	0.337	1.32	0.265

Note: Bold indicates significance ($P < 0.05$). ndf = numerator degrees of freedom. *Ln-transformed data.

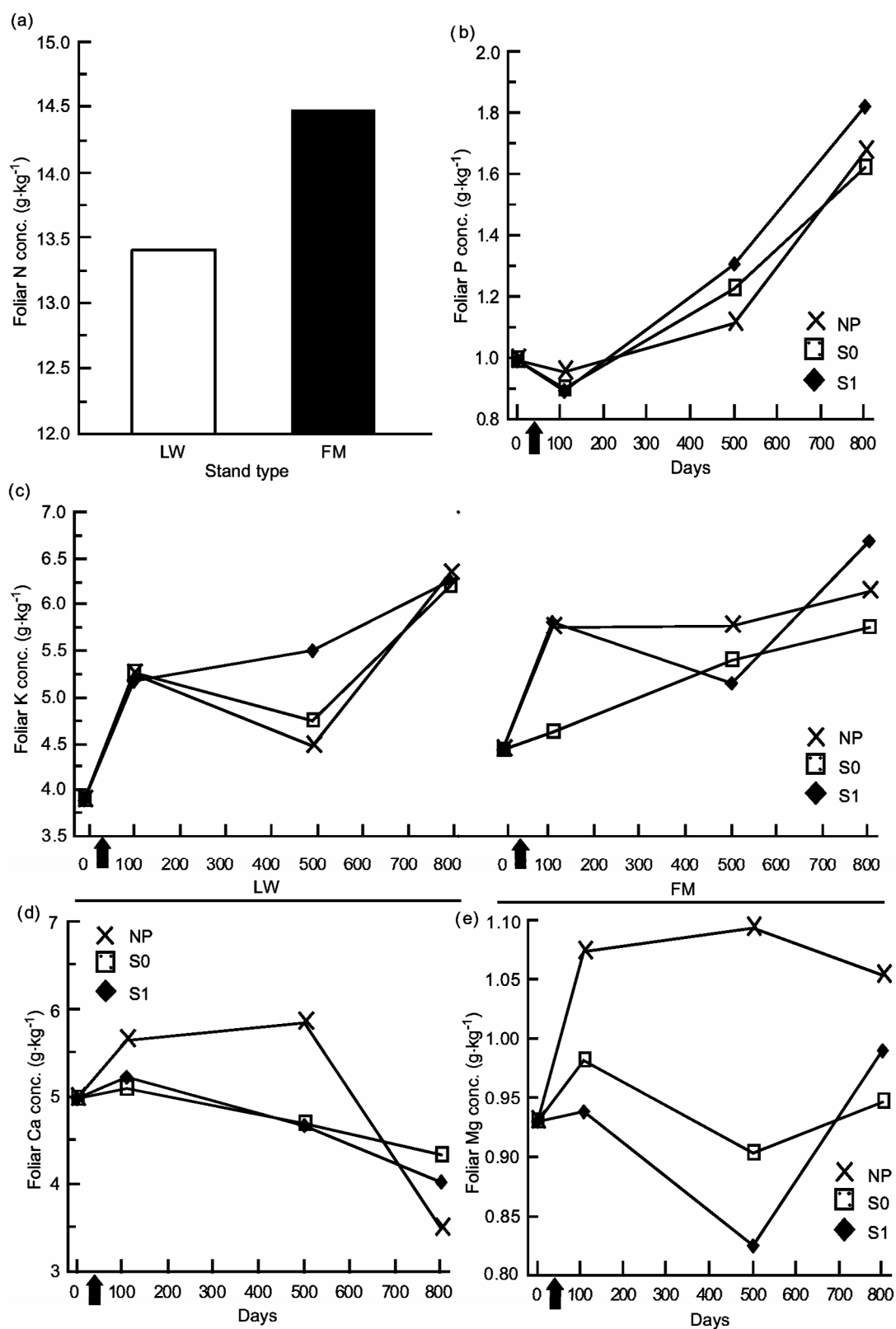


Figure 5. Site type, site type × treatment, treatment × time, and site type × treatment × time effects on *Kalmia angustifolia* foliar nutrient concentrations. Analysis performed on ln-transformed data; de-transformed data are presented. See Table 3 for abbreviations.

Table 5. Summary of ANOVA results for *Rhododendron groenlandicum* foliar nutrient concentrations. Refer to Table 3 for abbreviations.

Foliar nutrients: <i>Rhododendron groenlandicum</i>											
Source of variation	ndf	N*		P*		K*		Ca*		Mg*	
		F	P	F	P	F	P	F	P	F	P
Block	5	0.37	0.851	0.18	0.958	0.14	0.976	1.83	0.262	0.62	0.700
Time (T)	3	6.74	0.033	9.70	0.016	21.78	0.003	15.87	0.006	1.12	0.425
Stand type (ST)	1	9.58	0.011	0.63	0.447	0.64	0.442	0.06	0.817	1.16	0.307
T × ST	3	3.40	0.062	8.60	0.004	2.83	0.093	0.53	0.673	1.61	0.249
Contrasts											
(LW vs. FM) Day 0	1			11.20	0.007						
(LW vs. FM) Day 110	1			1.43	0.259						
(LW vs. FM) Day 501	1			0.75	0.407						
(LW vs. FM) Day 801	1			12.47	0.005						
Treatment (Tr)	2	0.63	0.537	0.26	0.775	0.29	0.749	4.86	0.013	16.15	<0.001
Tr × T	6	1.76	0.133	0.62	0.710	0.54	0.772	3.60	0.006	5.43	0.001
Tr × ST	2	2.94	0.064	1.52	0.231	4.36	0.019	1.40	0.260	2.54	0.092
Contrasts											
NP (LW vs. FM)	1					6.54	0.016				
S0 (LW vs. FM)	1					0.03	0.854				
S1 (LW vs. FM)	1					0.34	0.564				
ST × Tr × T	6	0.66	0.684	0.82	0.563	1.63	0.165	3.08	0.014	2.86	0.021

Note: Bold indicates significance ($P < 0.05$). ndf = numerator degrees of freedom. *Ln-transformed data.

respect to the silvicultural treatment applied, was similar between stand types. Two years following treatments, the highest decrease had happened in the most intensely disturbed microsites, especially in the scarified ones. Scarification is well known to reduce *Kalmia* cover in black spruce plantations by producing barriers against rhizome extension: *Kalmia* underground organs are located at the interface of the organic horizon and mineral layer instead of in the mineral soil [35]. However, absolute cover values between site types and microsites were similar, with relatively low mean cover measured overall.

Haeussler *et al.* [36] stated that there are three ways to reduce biological diversity through forest management: 1) by the displacement of indigenous species in favour of non-native species, 2) by diminishing forest overstory and understory diversity at the stand scale, and, 3) by inducing changes in species composition that lead to a decreased spatial heterogeneity. Our results clearly showed that silvicultural treatments did not reduce plant diversity in either stand type based on those criteria. We admit that MDS analyses revealed variations in plant

diversity for both stand types. However, the return to the initial composition was noticed only two years after treatments, especially in the LWs, thus indicating a higher level ecosystem resilience in LW.

Besides the plant bio-indicators selected, our results outlined a difference between responses of the plant community in LW and FM stands to logging and site preparations. Total mean cover of all species decreased drastically after logging in the skid trails, especially in the FM stands. Also, mean cover in LWs was higher at the end of the experiment. Skid trails are the microsites most affected by silviculture in terms of vegetation composition [37,38]. The higher decrease in total plant cover in the FM skid trails is due to a lack of acclimation by bryophyte species, which are more abundant in FM stands, an abrupt increase in light availability due to logging, and higher water stress [39-41]. Conversely, ericaceous shrubs and lichens found in the LWs are already acclimated to open stand conditions, which gave LWs a restructuring advantage over FM plant communities after silvicultural treatments. An increase in specific richness

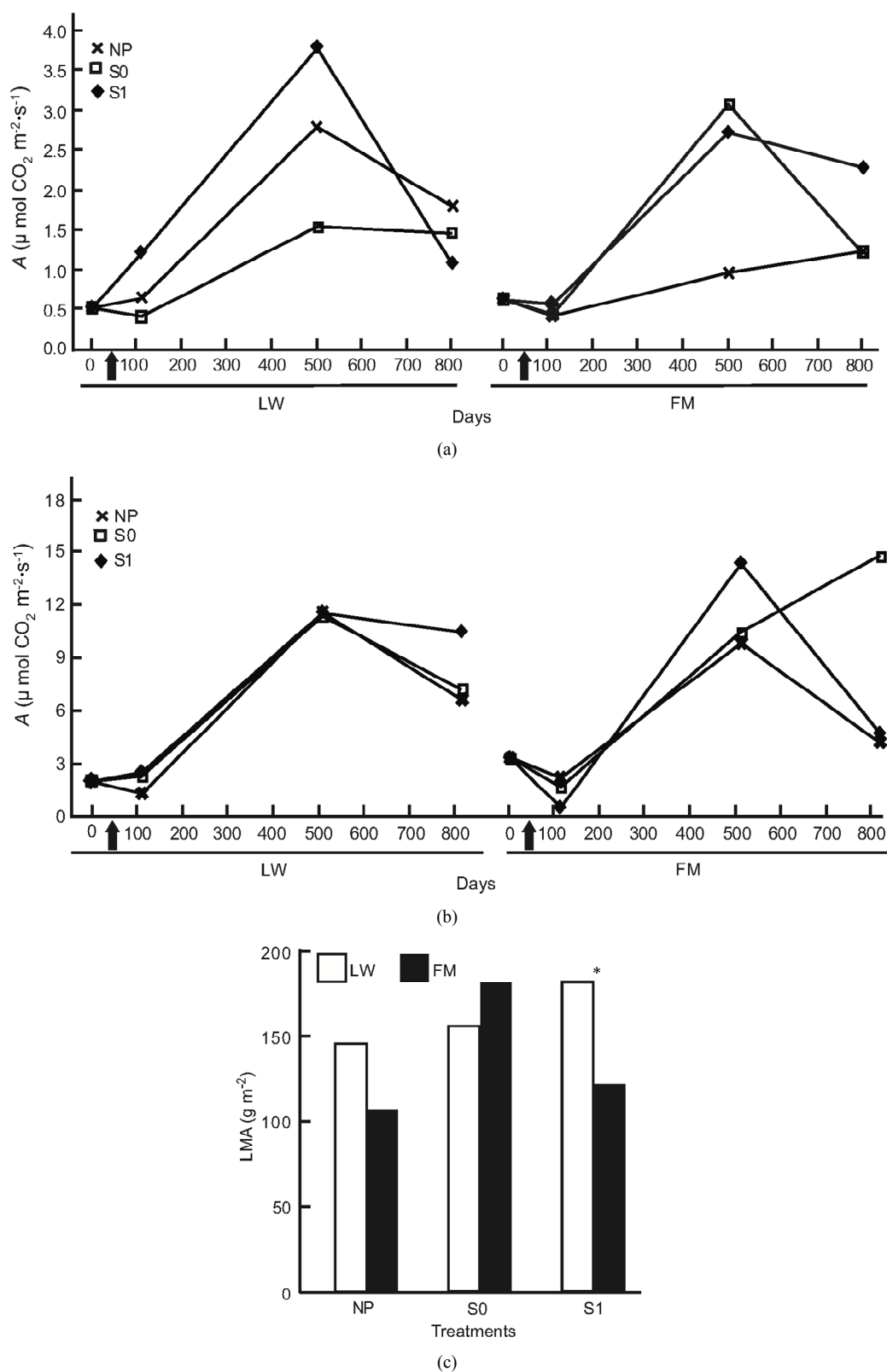


Figure 6. Site type \times treatment, and site type \times treatment \times time on black spruce (a), and *Kalmia angustifolia* (b, c) physiological parameters. A = photosynthesis, LMA = leaf mass per unit area. Analysis performed on ln-transformed data; de-transformed data are presented. See table 3 for abbreviations.

Table 6. Summary of ANOVA results for black spruce (BS) and *Kalmia angustifolia* (KA) photosynthesis (A) and leaf mass per unit of area (LMA). Refer to Table 3 for abbreviations.

Source of variation	ndf	A				LMA			
		BS*		KA*		BS*		KA*	
		F	P	F	P	F	P	F	P
Block	5	5.07	0.055	0.13	0.980	0.43	0.806	12.13	0.016
Time (T)	3	0.47	0.785	7.21	0.031	0.54	0.687	44.87	0.002
Stand type (ST)	1	0.20	0.663	0.01	0.917	0.57	0.472	2.84	0.131
T × ST	3	0.29	0.829	2.11	0.184	1.32	0.334	0.50	0.694
Treatment (Tr)	2	3.49	0.041	1.47	0.245	0.12	0.889	5.23	0.011
Tr × T	6	2.91	0.067	1.41	0.238	0.79	0.586	1.01	0.437
Tr × ST	2	1.05	0.412	1.57	0.230	0.83	0.445	5.30	0.010
Contrasts									
NP (LW vs. FM)	1							3.93	0.058
S0 (LW vs. FM)	1							1.19	0.286
S1 (LW vs. FM)	1							7.07	0.013
ST × Tr × T	6	3.07	0.015	2.52	0.040	0.70	0.652	1.00	0.440

Note: Bold indicates significance ($P < 0.05$). ndf = numerator degrees of freedom. *Ln-transformed data.

after logging in the LWs, followed by a short-term return to the initial richness after treatments, was also found by Robert & Zhu [24] in mixedwood stands. MDS analysis suggests a faster return of the initial species composition in the LWs, despite the higher early variation in species composition, compared to the FM stands. The general decrease of mean cover after two years in both stand types can also be explained by allelopathy and other negative interferences caused by the presence of ericaceous shrubs, which could inhibit the establishment of plant species and decrease site productivity [25,42,43].

Contrary to Mallik [44], *Kalmia* cover was not related to community species diversity, as expressed by the Shannon-Wiener index (H') that was similar between stand types and silvicultural treatments. However, this index may not be adequate to evaluate the response to disturbance [24], because plant species reorganization at ecosystem level is more related to functional groups, rather than individual species that exert a direct control on the species composition [41,43]. Therefore, silvicultural treatments did not affect the stand plant cover composition, and H' was not related to site productivity. Finally, Pielou's index revealed a higher variation among microsites in the FM, further supporting that FM vegetation is more affected by silvicultural treatments.

Even if slight differences in plant community response to silvicultural treatments were found between stand

types, we argue that FM and LW short-term resilience is similar, indicating equally efficient ecosystem reorganization in both types of stand. In direct response to one of the initial questions of this study, the FM and LW vegetation communities did not change after silvicultural treatments. Therefore, the LW ecosystem resilience observed is not showing a lack of tolerance to anthropogenic disturbances, at least on the short-term basis.

4.2. Plant Physiological Response to Silvicultural Treatments

The lower pre-disturbance values for bio-indicators traits in LWs were expected. The lower foliar nutrient concentrations in the LWs, especially for black spruce nitrogen, can be related to the higher density of ericaceous shrubs, which negatively influence nutrient absorption [44-46]. Hébert *et al.* [25] also showed that the presence of ericaceous shrubs not only decreased N available in the mineral soil, but also negatively affected black spruce advanced regeneration physiology ten years after logging. Conversely, the higher foliar nitrogen concentration in both ericaceous shrub species in the FM stands can result from a higher N pool in the FM organic and mineral horizon, *Kalmia* and *Rhododendron* being able to assimilate organic forms of nitrogen [47,48]. Furthermore, the short-term acclimation of *Kalmia* leaves in the FM skid trails, revealed by higher LMA and photosynthesis val-

ues, can explain the higher foliar N found in FM stands. By comparison, the absence of difference for LMA and photosynthesis after disturbance indicates that leaves in LWs were already acclimated to high light availability.

A plant response showing a partial reversion in stand productivity in LWs was also perceptible from the early (one year after treatment) leaf-level photosynthesis response to treatments for both black spruce regeneration and *Kalmia* shrubs. However, this response was mitigated after two years for black spruce, suggesting a possible trade-off mechanism where the increased site productivity also led to higher plant competition, especially where ericaceous species dominate [49]. Both leaf-level photosynthesis and LMA responses to treatments were more sustained in *Kalmia* two years after treatments than in black spruce, as observed in *Rhododendron* dominated stands [26].

4.3. Management Implications

LWs have traditionally been considered as fragile ecosystems that could not support sustained tree growth [50-53]. The evidence for this was partly based on LWs located in the unproductive Taiga zone [27] where LWs are commonly found, and which result from a limited postfire tree regeneration caused by an unfavourable climate [4]. The LWs of our study are located in the productive closed-crown forest zone, where scattered LWs are adjacent to prevailing FM stands sharing similar site conditions (soil deposits, drainage, etc.) [6,10]. However, Hébert *et al.* [21] showed the importance of site preparation for improving seedling growth and water relations in LWs. Leaf traits of bio-indicators and plant community responses suggest a potential for silvicultural treatments to increase site productivity in LWs, but additional work is needed to scale these results up to site-level metrics of productivity.

The comparable early resilience in managed LWs and FM stands, in terms of plant biodiversity, contradicts the presumed fragility of LW stands, especially in this case where LWs are assumed to be an alternative stable state created by compound disturbances [6,10]. Silvicultural treatments maintained the functional group diversity in LWs, a key element for ecosystem resilience [54]. Since fragility cannot be quantified [55], this term should be avoided in managed LWs, unless the protection of wild animals is the ultimate goal (e.g. the woodland caribou, *Rangifer tarandus caribou*, [52,56]).

Considering that LWs in the closed-crown boreal forest are an alternative stable state, forest management that could favour an increase in both natural and artificial black spruce regeneration needs to be scrutinized. On a landscape basis, Girard *et al.* [10] noticed a recent in-

crease in the creation rate of LWs within Québec's closed crown boreal forest. Those LWs were created by a succession of disturbance events, like wildfires, spruce budworm epidemics, but also by logging, resulting in a decreased resilience of the spruce-feathermoss bioclimatic domain, since no evidence of a natural shift of LWs back to FM stands has been found [6,14]. The results of this study support the idea that plantation following site preparations in LWs could be considered a valuable management strategy, at least based on the early site resilience response to silvicultural treatments. Moreover, adequate silvicultural strategies may maintain the resilience of desired states and transform the undesirable states [57]. The afforestation of boreal open woodlands such as LWs is also interesting when considering the greenhouse gas mitigation potential it represents in both North America and Russia [18-20], in spite of possible limitations that also need to be addressed [53,58] in addition to the need for long-term evaluation of the site resilience to disturbance and plantation productivity.

5. Acknowledgements

This research was funded by a Fonds de Recherche pour la Nature et des Technologies du Gouvernement du Québec (FQRNT) grant to D. Lord, and the Carbone boréal project. We thank Virginie Blais, Solveil Bourque, Pierre-Luc Gaudreault, Silvie Paquette, Marc Tremblay and Pascal Tremblay for their field assistance.

REFERENCES

- [1] E. H. Hamilton and S. Haeussler, "Modeling Stability and Resilience after Slashburning across a Sub-Boreal to Subalpine Forest Gradient in British Columbia," *Canadian Journal of Forest Research*, Vol. 38, No. 2, 2008, pp. 304-316. [doi:10.1139/X07-098](https://doi.org/10.1139/X07-098)
- [2] M. D. Morecroft, H. Q. P. Crick, S. J. Duffield and N. A. Macgregor, "Resilience to Climate Change: Translating Principles into Practice," *Journal of Applied Ecology*, Vol. 49, No. 4, 2012, pp. 547-551.
- [3] C. S. Holling, "Resilience and Stability of Ecological Systems," *Annual Review of Ecology, and Systematics*, Vol. 4, 1973, pp. 1-23. [doi:10.1146/annurev.es.04.110173.000245](https://doi.org/10.1146/annurev.es.04.110173.000245)
- [4] S. Payette, "Fire as a Controlling Process in the North American Boreal Forest. A Systems Analysis of the Global Boreal Forest," Cambridge University Press, Cambridge, 1992.
- [5] M. G. Turner, W. H. Romme, R. H. Gardner, V. O'Neill and T. K. Kratz, "A Revised Concept of Landscape Equilibrium: Disturbance and Stability on Scaled Landscapes," *Landscape Ecology*, Vol. 8, No. 3, 1993, pp. 213-227. [doi:10.1007/BF00125352](https://doi.org/10.1007/BF00125352)

- [6] J. P. P. Jasinski and S. Payette, "The Creation of Alternative Stable States in the Southern Boreal Forest, Québec, Canada," *Ecological Monographs*, Vol. 75, No. 4, 2005, pp. 561-583. [doi:10.1890/04-1621](https://doi.org/10.1890/04-1621)
- [7] M. Scheffer, S. Carpenter, J. A. Foley and C. Folke, "Catastrophic Shifts in Ecosystems," *Nature*, Vol. 413, No. 6856, 2001, pp. 591-596. [doi:10.1038/35098000](https://doi.org/10.1038/35098000)
- [8] J. S. Rowe, "Forest Regions of Canada," Information Canada, Ottawa, 1972.
- [9] H. St-Pierre, R. Gagnon and P. Bellefleur, "Régénération Après Feu de L'épinette Noire (*Picea mariana*) et du Pin Gris (*Pinus banksiana*) Dans la Forêt Boréale, Québec," *Canadian Journal of Forest Research*, Vol. 22, No. 4, 1992, pp. 474-481. [doi:10.1139/x92-062](https://doi.org/10.1139/x92-062)
- [10] F. Girard, S. Payette and R. Gagnon, "Rapid Expansion of Lichen Woodlands within the Closed-Crown Boreal Forest Zone over the Last 50 Years Caused by Stand Disturbances in Eastern Canada," *Journal of Biogeography*, Vol. 35, No. 3, 2008, pp. 529-537. [doi:10.1111/j.1365-2699.2007.01816.x](https://doi.org/10.1111/j.1365-2699.2007.01816.x)
- [11] S. Payette, N. Bhiry, A. Delwaide and M. Simard, "Origin of the Lichen Woodland at Its Southern Range Limit in Eastern Canada: The Catastrophic Impact of Insect Defoliators and Fire on the Spruce-Moss Forest," *Canadian Journal of Forest Research*, Vol. 30, No. 2, 2000, pp. 288-305. [doi:10.1139/x99-207](https://doi.org/10.1139/x99-207)
- [12] H. Le Goff, and L. Sirois, "Black Spruce and Jack Pine Dynamics Simulated under Varying Fire Cycles in the Northern Boreal Forest of Quebec, Canada," *Canadian Journal of Forest Research*, Vol. 34, No. 12, 2004, pp. 2399-2409. [doi:10.1139/x04-121](https://doi.org/10.1139/x04-121)
- [13] C. S. Brown and J. F. Johnstone, "Once Burned, Twice Shy: Repeat Fires Reduce Seed Availability and Alter Substrate Constraints on *Picea mariana* Regeneration," *Forest Ecology and Management*, Vol. 266, No. 1, 2011, pp. 34-41. [doi:10.1016/j.foreco.2011.11.006](https://doi.org/10.1016/j.foreco.2011.11.006)
- [14] F. Girard, S. Payette and R. Gagnon, "Origin of the Lichen-Spruce Woodland in the Closed-Crown Forest Zone of Eastern Canada," *Global Ecology and Biogeography*, Vol. 18, No. 3, 2009, pp. 291-303. [doi:10.1111/j.1466-8238.2009.00449.x](https://doi.org/10.1111/j.1466-8238.2009.00449.x)
- [15] M. Veilleux-Nolin and S. Payette, "Influence of Recent Fire Season and Severity on Black Spruce Regeneration in Spruce-Moss Forests," *Canadian Journal of Forest Research*, Vol. 1327, No. 7, 2012, pp. 1316-1327. [doi:10.1139/x2012-098](https://doi.org/10.1139/x2012-098)
- [16] R. Gagnon and H. Morin, "Les Forêts D'épinette Noire du Québec: Dynamique, Perturbations et Biodiversité," *Le Naturaliste Canadien*, Vol. 125, No. 3, 2001, pp. 26-35.
- [17] G. J. Nabuurs, O. Masera, K. Andrasko, Benitez-Ponce, R. Boer, M. Dutschke, E. Elsiddig, J. Ford-Robertson, P. Frumhoff, T. Karjalainen, O. Krankina, W. A. Kurz, M. Matsumoto, W. Oyantcabal, N. H. Ravindranath, M. J. Sanz Sanchez and X. Zhang, "Forestry," In: B. Metz, O. R. Davidson, P. R. Bosch, R. Dave and L. A. Meyer, Eds., *Climate Change 2007: Mitigation* (Contribution of Working Group III to the 4th Assessment Report of the Intergovernmental Panel on Climate Change), Cambridge University Press, Cambridge, 2007, pp. 541-584.
- [18] S. Gaboury, J.-F. Boucher, C. Villeneuve, D. Lord and R. Gagnon, "Estimating the Net Carbon Balance of Boreal Open Woodland Afforestation: A Case-Study in Québec's Closed-Crown Boreal Forest," *Forest Ecology and Management*, Vol. 257, No. 2, 2009, pp. 483-494. [doi:10.1016/j.foreco.2008.09.037](https://doi.org/10.1016/j.foreco.2008.09.037)
- [19] J.-F. Boucher, P. Tremblay, S. Gaboury and C. Villeneuve, "Can Boreal Afforestation Help Offset Incompressible GHG Emissions from Canadian Industries?" *Process Safety and Environmental Protection*, Vol. 90, No. 6, 2012, pp. 459-466. [doi:10.1016/j.psep.2012.10.011](https://doi.org/10.1016/j.psep.2012.10.011)
- [20] A. Shvidenko, S. Nilsson and V. Roshkov, "Possibilities for Increased Carbon Sequestration through the Implementation of Rational Forest Management in Russia," *Water, air, and Soil Pollution*, Vol. 94, No. 1-2, 1997, pp. 137-162. [doi:10.1007/BF02407099](https://doi.org/10.1007/BF02407099)
- [21] F. Hébert, J.-F. Boucher, P. Y. Bernier and D. Lord, "Growth Response and Water Relations of 3-Year-Old Planted Black Spruce and Jack Pine Seedlings in Site Prepared Lichen Woodlands," *Forest Ecology and Management*, Vol. 223, No. 1-3, 2006, pp. 226-236. [doi:10.1016/j.foreco.2005.11.005](https://doi.org/10.1016/j.foreco.2005.11.005)
- [22] A. O. Awiti, "Biological Diversity and Resilience: Lessons from the Recovery of Cichlid Species in Lake Victoria," *Ecology and Society*, Vol. 16, No. 1, 2011, pp. 1-11.
- [23] E. K. Dodson, D. W. Peterson and R. J. Harrod, "Understory Vegetation Response to Thinning and Burning Restoration Treatments in Dry Conifer Forests of the Eastern Cascades, USA," *Forest Ecology and Management*, Vol. 255, No. 8-9, 2008, pp. 3130-3140. [doi:10.1016/j.foreco.2008.01.026](https://doi.org/10.1016/j.foreco.2008.01.026)
- [24] M. R. Roberts and L. Zhu, "Early Response of the Herbaceous Layer to Harvesting in a Mixed Coniferous—Deciduous Forest in New Brunswick, Canada," *Forest Ecology and Management*, Vol. 155, No. 1-3, 2002, pp. 17-31. [doi:10.1016/S0378-1127\(01\)00544-8](https://doi.org/10.1016/S0378-1127(01)00544-8)
- [25] F. Hébert, N. Thiffault, J.-C. Ruel and A. D. Munson, "Ericaceous Shrubs Affect Black Spruce Physiology Independently from Inherent Site Fertility," *Forest Ecology and Management*, Vol. 260, No. 2, 2010, pp. 219-228. [doi:10.1016/j.foreco.2010.04.026](https://doi.org/10.1016/j.foreco.2010.04.026)
- [26] F. Hébert, N. Thiffault, J.-C. Ruel and A. D. Munson, "Comparative Physiological Responses of *Rhododendron groenlandicum* and Regenerating *Picea mariana* Following Partial Canopy Removal in Northeastern Quebec, Canada," *Canadian Journal of Forest Research*, Vol. 40, No. 9, 2010, pp. 1791-1802. [doi:10.1139/X10-124](https://doi.org/10.1139/X10-124)
- [27] J.-P. Saucier, J.-F. Bergeron, P. Grondin and A. Robitaille, "Les Régions Écologiques du Québec Méridional," Ministère des Ressources Naturelles du Québec, Ste-Foy, Québec, 2000.
- [28] Environment Canada, "Climatic Normals and Means, Chute-des-Passes, Year 1971-2000," Atmospheric Environment Service, Environment Canada, 2008.
- [29] K. R. Clarke and R. M. Warwick, "Change in Marine Communities: An Approach to Statistical Analysis and Interpretation," Plymouth Marine Laboratory, Plymouth,

- 1994.
- [30] T. Sen Tran and R. R. Simard, "Mehlich III-Extractable Elements," In: M. L. Carter, Ed., *Soil Sampling and Methods of Analysis*, Lewis Publishers, Boca Raton, 2003, pp. 43-49.
- [31] Q. P. Quinn and M. J. Keough, "Experimental Design and Data Analysis for Biologists," Cambridge University Press, Cambridge, 2002.
[doi:10.1017/CBO9780511806384](https://doi.org/10.1017/CBO9780511806384)
- [32] R. D. Wolfinger and M. Chang, "Comparing the SAS GLM and MIXED Procedures for Repeated Measures," In: *Proceedings of Twentieth Annual SAS Users Group Conference*, SAS Institute, Cary, 1995, p. 11.
- [33] J. Devore and R. Peck, "Introductory Statistics," 2nd Edition, West Publishing Company, St-Paul, 1994.
- [34] J. R. Bray and J. T. Curtis, "An Ordination of the Upland Forest Communities of Southern Wisconsin," *Ecological Monographs*, Vol. 27, No. 4, 1957, pp. 151-164.
[doi:10.2307/1942268](https://doi.org/10.2307/1942268)
- [35] N. Thiffault, A. D. Munson, R. Fournier and R. Bradley, "La Relation Éricacées—Conifères Bonheur D'oppression?" *Le Naturaliste Canadien*, Vol. 129, No. 2, 2005, pp. 57-61.
- [36] S. Haeussler, P. Bartemucci and L. Bedford, "Succession and Resilience in Boreal Mixedwood Plant Communities 15-16 Years after Silvicultural Site Preparation," *Forest Ecology and Management*, Vol. 199, No. 2-3, 2004, pp. 349-370. [doi:10.1016/j.foreco.2004.05.052](https://doi.org/10.1016/j.foreco.2004.05.052)
- [37] B. Harvey and S. Brais, "Effects of Mechanized Careful Logging on Natural Regeneration and Vegetation Competition in the Southeastern Canadian Boreal Forest," *Canadian Journal of Forest Research*, Vol. 32, No. 4, 2002, pp. 653-666. [doi:10.1139/x02-006](https://doi.org/10.1139/x02-006)
- [38] S. G. Newmaster, W. C. Parker, F. W. Bell and J. M. Paterson, "Effects of Forest Floor Disturbances by Mechanical Site Preparation on Floristic Diversity in a Central Ontario Clearcut," *Forest Ecology and Management*, Vol. 246, No. 2-3, 2007, pp. 196-207.
[doi:10.1016/j.foreco.2007.03.058](https://doi.org/10.1016/j.foreco.2007.03.058)
- [39] G. Brumelis and T. Carleton, "The Vegetation of Post-Logged Black Spruce Lowlands in Central Canada. II. Understorey Vegetation," *Journal of Applied Ecology*, Vol. 26, No. 1, 1989, pp. 321-339. [doi:10.2307/2403670](https://doi.org/10.2307/2403670)
- [40] N. J. Fenton, K. A. Frego and M. R. Sims, "Changes in Forest Floor Bryophyte (Moss and Liverwort) Communities 4 Years after Forest Harvest," *Canadian Journal of Botany*, Vol. 81, No. 7, 2003, pp. 714-731.
[doi:10.1139/b03-063](https://doi.org/10.1139/b03-063)
- [41] R. G. Bloom and A. U. Mallik, "Indirect Effects of Black Spruce (*Picea mariana*) Cover on Community Structure and Function in Sheep Laurel (*Kalmia angustifolia*) Dominated Heath of Eastern Canada," *Plant and Soil*, Vol. 265, No. 1-2, 2004, pp. 279-293.
[doi:10.1007/s11104-005-0508-4](https://doi.org/10.1007/s11104-005-0508-4)
- [42] S. H. Yamasaki, J. W. Fyles and B. D. Titus, "Interactions among *Kalmia angustifolia*, Soil Characteristics, and the Growth and Nutrition of Black Spruce Seedlings in Two Boreal Newfoundland Plantations of Contrasting Fertility," *Canadian Journal of Forest Research*, Vol. 32, No. 12, 2002, pp. 2215-2224. [doi:10.1139/x02-119](https://doi.org/10.1139/x02-119)
- [43] A. U. Mallik, "Conifer Regeneration Problems in Boreal and Temperate Forests with Ericaceous Understory: Role of Disturbance, Seedbed Limitation, and Keystone Species Change," *Critical Reviews in Plant Sciences*, Vol. 22, No. 3-4, 2003, pp. 341-366. [doi:10.1080/713610860](https://doi.org/10.1080/713610860)
- [44] A. U. Mallik, "Black Spruce Growth and Understory Species Diversity with and without Sheep Laurel," *Agronomy Journal*, Vol. 93, No. 1, 2001, pp. 92-98.
[doi:10.2134/agronj2001.93192x](https://doi.org/10.2134/agronj2001.93192x)
- [45] A. Wallstedt, A. Coughlan, A. D. Munson, M. C. Nilsson and H. A. Margolis, "Mechanisms of Interaction between *Kalmia angustifolia* Cover and *Picea mariana* Seedlings," *Canadian Journal of Forest Research*, Vol. 32, No. 11, 2002, pp. 2022-2031. [doi:10.1139/x02-124](https://doi.org/10.1139/x02-124)
- [46] N. Thiffault, V. Roy, G. Prigent, G. Cyr, R. Jobidon and J. Ménétrier, "La Sylviculture des Plantations Résineuses au Québec," *Le Naturaliste Canadien*, Vol. 127, No. 1, 2003, pp. 63-80.
- [47] A. D. Munson and V. R. Timmer, "Soil-Nitrogen Dynamics and Nutrition of Pine Following Silvicultural Treatments in Boreal and Great-Lakes-St-Lawrence Plantations," *Forest Ecology and Management*, Vol. 76, No. 1-3, 1995, pp. 169-179. [doi:10.1016/0378-1127\(95\)03547-N](https://doi.org/10.1016/0378-1127(95)03547-N)
- [48] S. Yamasaki, J. W. Fyles, K. N. Egger and B. D. Titus, "The Effect of *Kalmia angustifolia* on the Growth, Nutrition, and Ectomycorrhizal Symbiont Community of Black Spruce," *Forest Ecology and Management*, Vol. 105, No. 1-3, 1998, pp. 197-207.
[doi:10.1016/S0378-1127\(97\)00285-5](https://doi.org/10.1016/S0378-1127(97)00285-5)
- [49] N. Thiffault, B. D. Titus and A. D. Munson, "Black Spruce Seedlings in a *KalmiaVaccinium* Association: Microsite Manipulation to Explore Interactions in the Field," *Canadian Journal of Forest Research*, Vol. 34, No. 8, 2004, pp. 1657-1668. [doi:10.1139/x04-046](https://doi.org/10.1139/x04-046)
- [50] K. A. Kershaw and W. R. Rouse, "Studies on Lichen-Dominated Systems. I. The Water Relations of *Cladonia alpestris*," *Canadian Journal of Botany*, Vol. 49, No. , 1971, pp. 1389-1399. [doi:10.1139/b71-195](https://doi.org/10.1139/b71-195)
- [51] K. A. Kershaw, "Studies on Lichen-Dominated Systems. XX. An Examination of Some Aspects of the Northern Boreal Lichen Woodlands in Canada," *Canadian Journal of Botany*, Vol. 55, No. 4, 1977, pp. 393-410.
[doi:10.1139/b77-050](https://doi.org/10.1139/b77-050)
- [52] R. Walsh, G. Rhéaume and P.-M. Marotte, "Cahier des Objectifs de Protection du Règlement sur les Normes D'intervention Dans les Forêts du Domaine Public (RNI)," Gouvernement du Québec, Ministère des Ressources Naturelles, Québec, 1997.
- [53] N. Mansuy, S. Gauthier and Y. Bergeron, "Afforestation Opportunities When Stand Productivity Is Driven by a High Risk of Natural Disturbance: A Review of the Open Lichen Woodland in The eastern Boreal Forest of Canada," *Mitigation and Adaptation Strategies for Global Change*, Vol. 18, No. 2, 2012, pp. 1-20.
[doi:10.1007/s11027-012-9362-x](https://doi.org/10.1007/s11027-012-9362-x)

- [54] T. Elmqvist, C. Folke, M. Nyström, G. Peterson, J. Bengtsson and B. Walker, "Response Diversity, Ecosystem Change, and Resilience," *Frontiers in Ecology and the Environment*, Vol. 1, No. 9, 2003, pp. 488-494. [doi:10.1890/1540-9295\(2003\)001\[0488:RDECAR\]2.0.CO;2](https://doi.org/10.1890/1540-9295(2003)001[0488:RDECAR]2.0.CO;2)
- [55] C. Nilsson and G. Grelsson, "The Fragility of Ecosystems: A Review," *Journal of Applied Ecology*, Vol. 32, No. 4, 1995, pp. 677-692. [doi:10.2307/2404808](https://doi.org/10.2307/2404808)
- [56] R. Courtois, J.-P. Ouellet, L. Breton, A. Gingras and C. Dussault, "Effects of Forest Disturbance on Density, Space Use, and Mortality of Woodland Caribou," *Ecology*, Vol. 14, No. 4, 2007, pp. 491-498. [doi:10.2980/1195-6860\(2007\)14\[491:EOFDOD\]2.0.CO;2](https://doi.org/10.2980/1195-6860(2007)14[491:EOFDOD]2.0.CO;2)
- [57] C. R. Drever, G. Peterson, C. Messier, Y. Bergeron and M. Flannigan, "Can Forest Management Based on Natural Disturbances Maintain Ecological Resilience?" *Canadian Journal of Forest Research*, Vol. 36, No. 9, 2006, pp. 2285-2299. [doi:10.1139/x06-132](https://doi.org/10.1139/x06-132)
- [58] P. Y. Bernier, R. Desjardins, Y. Karimi-Zindashty, D. Worth, A. Beaudoin, Y. Luo and S. Wang, "Boreal Lichen Woodlands: A Possible Negative Feedback to Climate Change in Eastern North America," *Agricultural and Forest Meteorology*, Vol. 151, No. 4, 2011, pp. 521-528. [doi:10.1016/j.agrformet.2010.12.013](https://doi.org/10.1016/j.agrformet.2010.12.013)